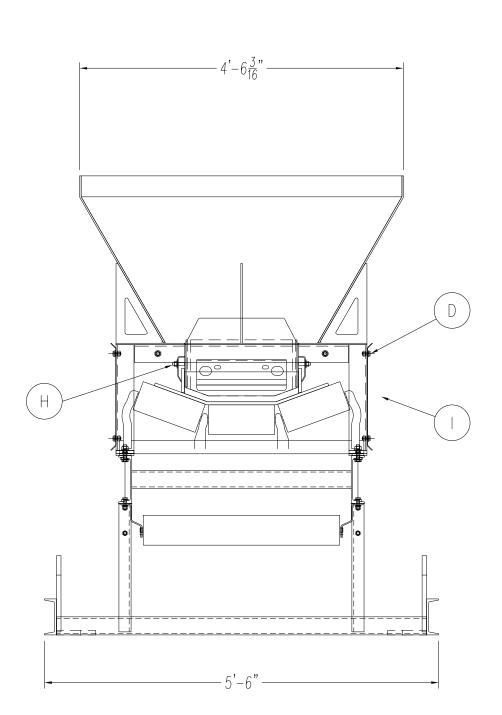
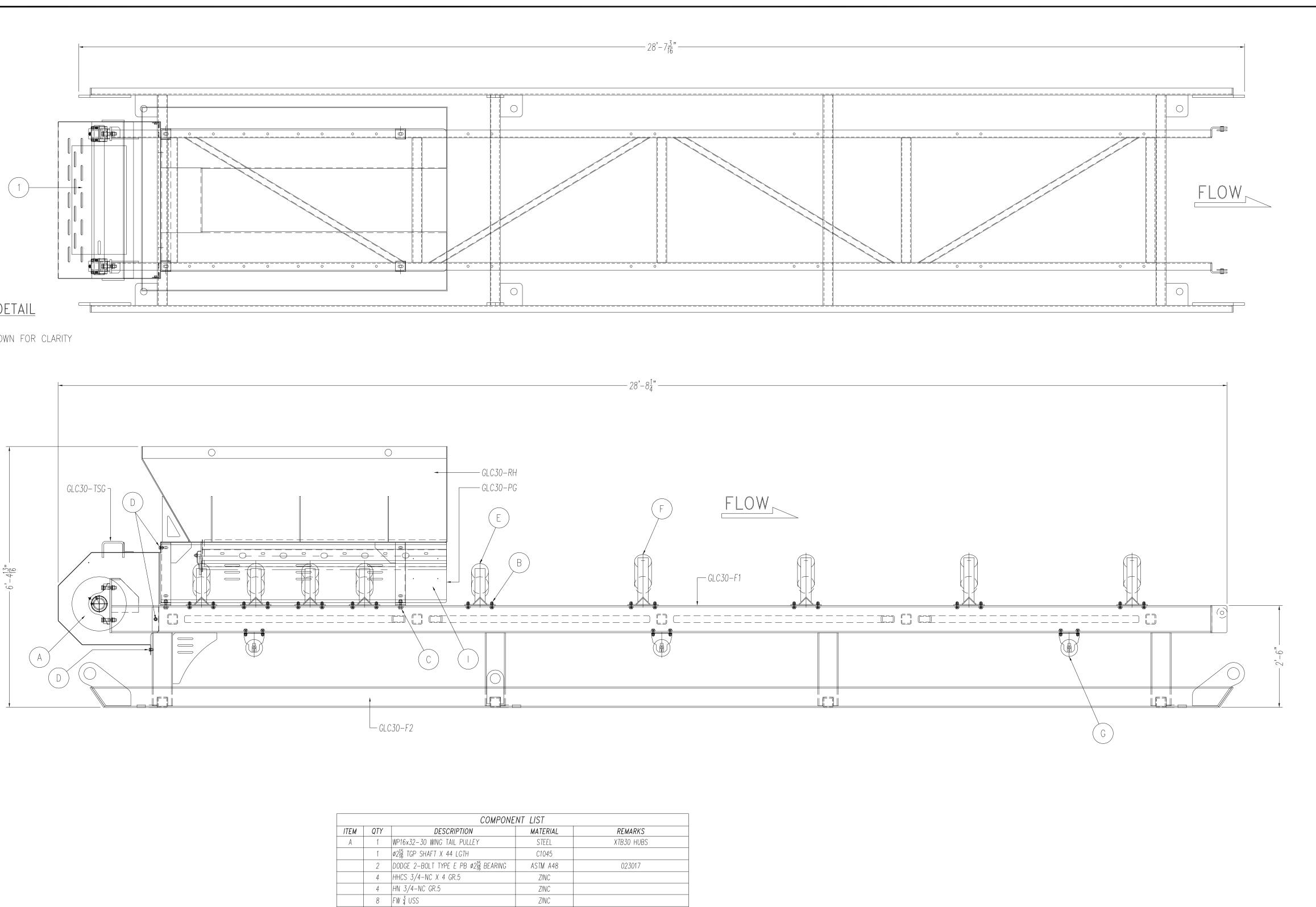
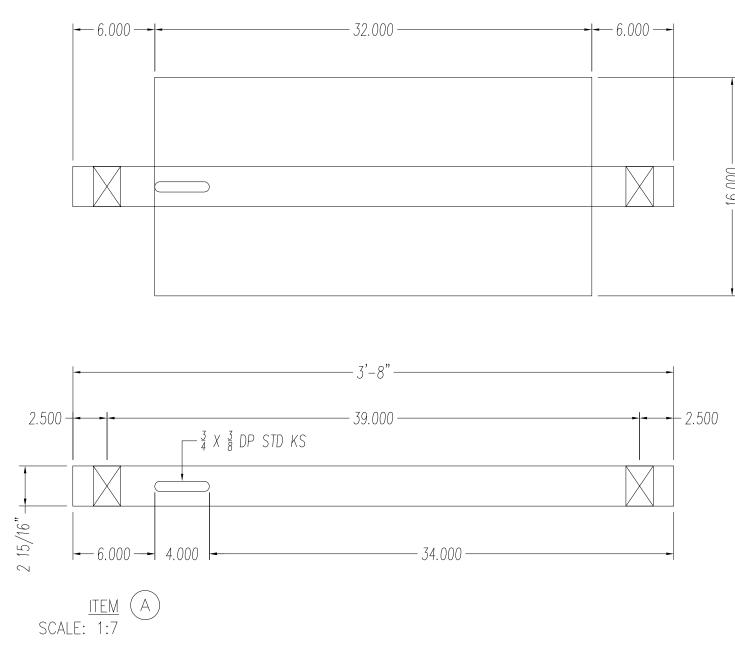


<u>30BW x 30L GLC TAIL SECT. DETAIL</u> SCALE:  $\frac{3}{4}$ "=1'-0" NOTE: SOME ITEMS IN CERTAIN VIEWS NOT SHOWN FOR CLARITY











COMPONENT LIST								
ITEM	QTY	DESCRIPTION	MATERIAL	REMARKS				
A	1	WP16x32-30 WING TAIL PULLEY	STEEL	XTB30 HUBS				
	1	Ø2 <u>15</u> TGP SHAFT X 44 LGTH	C1045					
	2	DODGE 2–BOLT TYPE E PB Ø2 <u>15</u> BEARING	ASTM A48	023017				
	4	HHCS 3/4-NC X 4 GR.5	ZINC					
	4	HN 3/4-NC GR.5	ZINC					
	8	FW <sup>3</sup> / <sub>4</sub> USS	ZINC					
	4	LW <sup>3</sup> / <sub>4</sub> SPLIT	ZINC					
В	48	HHCS 1/2-NC X 1-3/4 GR.5	ZINC					
	48	HN 1/2-NC GR.5	ZINC					
	48	FW ½ USS	ZINC					
	48	BW $\frac{1}{2}$ BEVEL WASHER	ZINC					
С	4	HHCS 5/8-NC X 2-1/2 GR.5	ZINC					
	4	HN 5/8-NC GR.5	ZINC					
	4	FW § USS	ZINC					
	4	BW § BEVEL WASHER	ZINC					
D	14	HHCS 1/2-NC X 1 GR.5	ZINC					
	14	HN 1/2-NC GR.5	ZINC					
	14	FW ½ USS	ZINC					
E	5	C20-30 CEMA C ICC TROUGH IDLER						
F	4	C35–30 CEMA C ICC TROUGH IDLER						
G	3	CR–30 CEMA C ICC RETURN IDLER						
	6	CRD-DROP BKT 4-1/2-6						
	3	PRECISION RETURN ROLL GUARD	RG30A	4–1/2 DROP				
Н	14	1/2-NC WELDED STUD X 2 GR.5	ZINC					
	14	HN 1/2-NC GR.5	ZINC					
	14	FW ½ USS	ZINC					
1	1	TRIO MAINTENANCE MANUAL CASE		#138-0020-01				

					TOLERANCES, UNLESS OTHERWISE		
	/	/	/		MACH./TOLER	RANCES	FAB./
					.XXX	± .002	±
	/	/	/			± .01 ± 1/64	± AN(
	/	/	/			± .5°	
	REV	ΒY	DATE	DESCRIPTION	ARI	E TO BE NON	I-CUMUL

